VietNam Holding

VietNam Holding Ltd. (VNH) is a value investor, aiming to generate high risk-adjusted returns by combining rigorous financial analysis with interactive sustainability research. Its current investment themes are agriculture, domestic consumption and urbanization. VNH's ordinary shares and warrants are listed on the London Stock Exchange's AIM.

Vietnam News

Vietnam had a poor month, with the VNAS off 4.2% on the month to 565.7, with a fragile dong adding another circa 1% to the erosion in dollar terms. Locals mostly talked about overstretched margin loan totals (USD1bn or so - small beer really) being to blame, but to us this does not explain anything. Rather, we would instead point to two more fundamental explanations for recent weakness.

First, Vietnam is - at least near-term - disappointing on its delivery of higher foreign investment limits: the grand announcement is now months old, the key proclaimed finalization date for a sector-by-sector list of limits was missed twice (September then October), and the SCIC's plans to get out of ten leading stocks don't yet seem to be much more than pie in the sky. Second, an ad-hoc data point that came out on SOE indebtedness rather stuck in the craw: NPLs in that sector up 19% YoY, stated as a 4.6% NPL rate - which by government-

Regional Valuation and Dividend Yield Comparison				
	P/E trailing	Price to Book	Dividend Yield	
Indonesia	25.8	2.2	2.2	
India	20.8	2.7	1.5	
Philippines	19.9	2.5	2.0	
China	18.1	2.0	1.8	
Thailand	17.7	1.8	3.4	
Malaysia	16.3	1.5	3.3	
Vietnam: VNAS	11.6	1.5	3.4	

Source: Bloomberg.

VNH Insights

VietNam Holding has tended to overcome these difficulties by being more focused than most on the Vietnamese mid-cap space (micro caps, globally speaking). Thus, our NAV per share lost 1.6% in November to USD2.186, another clear outperformance of the major Vietnamese indices.

Vietnam remains in a phase of solid 6-7% annual economic growth, largely unaffected by slowdowns elsewhere. Foreign direct investment inflows are headed for USD14-15bn this year, a multi-year high as the country's attractiveness is further burnished by the recent signing of the Trans-Pacific Partnership.

The good news for Vietnam is that, unlike certain other emerging countries, it has not remained a simple commodity play; so it is no longer the case that the commodity price rout is an overall negative for the economy.

Vietnamese consumption spending remains in fine form, with real retail sales growth continuously exceeding overall GDP growth. Meanwhile, stock market valuations remain modest in Vietnam, at circa 11x for trailing earnings, suggesting great potential for upside.

Fund Facts

Domicile Admission Stock Exchange

Management Fee

Performance Fee LSE Ticker Bloomberg Ticker ISIN Cayman Islands 15 June 2006 London AIM

2.00% for NAV < \$100M 1.75% for NAV > \$100-150M 1.50% for NAV > \$150M 15% (hurdle rate 5%) VNH VNH LN Equity KYG9361X1043 AIM Nominated Adviser Smith & Williamson Corporate Finance Limited

Azhic Basirov +44 20 7131 4000

AIM Broker Winterflood Investment Trusts Neil Langford +44 20 3100 0301 Administrator & Custodian Standard Chartered Bank

7 Changi Business Park Crescent, Level 3, Securities Services, Singapore 486028

Investment Manager VietNam Holding Asset Management Ltd. Tel: +41 43 500 2810 investorrelations@vnham.com

Fund Statistics

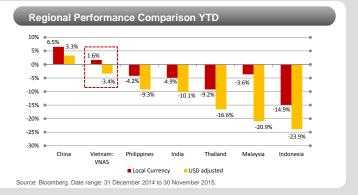
i una otationoo	
Total NAV USD 126,257,705	NAV per share USD 2.186
Shares in issue 57,763,739	Treasury shares 8,996,000
Equity investments 96.32%	Number of investments 23

30 November 2015

Investor Report

reported standards for NPLs is high, meaning the true figure is of course much higher. It was stated that the debt/equity ratio for SOEs overall is 1.4x - not an alarming figure on its own, but a very sad one when one considers the overall ratio for non-financial listed companies of well under 0.5x: a textbook case of "crowding out" the private sector, to the detriment of Vietnam's achievable growth rate and overall national advancement.

Trade figures look okay in aggregate: we're heading for a 2015 deficit of perhaps USD4bn, or a modest c. 2% of GDP. But the striking dichotomy between the FDI and the locally owned business sectors continues: the former's massive trade surplus of close to 10% of GDP is almost fully offset by the yawning deficit of the latter. This tempers one's stock market enthusiasm because it tends to lead to worries over the paucity of investible, liquid, indigenous, listed companies.



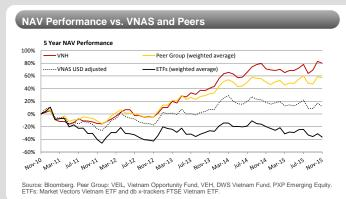


30 November 2015

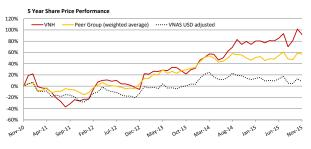
Investor Report

-1.58%
6.17%
5.20%
11.03x
2.82%
0.94
0.84
0.76

Share Price / Discount	
Share Price Performance	
Last month	-4.85%
Year-to-date	10.03%
Last 12 months	6.80%
Sharpe ratio	0.56
Alpha	0.16
Beta	0.32
Market capitalisation (USD million)	107.73
Share Price Discount to NAV	
VNH	14.68%
Peer Group weighted average	22.30%
Operating Expense Ratio (12 month rolling)	2.99%







Source: Bloomberg. Peer Group: VEIL, Vietnam Opportunity Fund, VEH, DWS Vietnam Fund, PXP Emerging Equity.

Industry Allocation



- Industrial Goods & Services (17.5%)
- Health Care (12.6%)
- Construction & Materials (11.9%)
- Real Estate (11.4%)
 Retail (11.4%)
- Food & Beverage (10.6%)
- Telecommunications (7.8%)
- Automobiles & Parts (5.1%)
- Personal & Household Goods (4.2%)
- Travel & Leisure (2.4%)
- Financial Services (1.4%)

Top 10 Holdings

Investee Company	Market	Percent of NAV
Viconship	HOSE	8.13%
FPT Corporation	HOSE	7.76%
Traphaco	HOSE	7.47%
Vinamilk	HOSE	6.84%
Binh Minh Plastic	HOSE	6.51%
Thien Long Group	HOSE	5.81%
Phu Nhuan Jewelry	HOSE	5.59%
Danang Rubber	HOSE	5.09%
Hoa Phat Group	HOSE	4.78%
Hoa Sen Group	HOSE	4.59%

London Stock Exchange Market Makers

Winterflood
Jefferies
JPM Cazenove
Investec

Richard Browne +44 203 100 0251 Michele White +44 207 898 7127 Steven Cheshire +44 207 155 8063 Peter Brown +44 207 597 5063 Stifel Nicolaus Numis Securities LCF Rothschild finnCap Shayne Barge +44 207 710 7665 David Cumming +44 207 260 1376 Johnny Hewitson +44 207 845 5960 James Simpson +44 207 220 0558



Disclaimer

This monthly update ("Update") is for information only and does not constitute or form part of, and should not be construed as, any offer, inducement or an invitation to sell, acquire or issue, or any solicitation of any offer to purchase or subscribe for, any shares or securities, including any ordinary shares in VIETNAM HOLDING LIMITED (the "Company") in any jurisdiction. Neither this Update, nor any part of it nor anything contained or referred to in it, nor the fact of its distribution, should form the basis of, or be relied on in connection with or act as an inducement in relation to an investment in the Company. This Update is strictly confidential and may not be copied, distributed or passed on by any recipient. The information contained in this Update has not been verified, is subject to change without notice, updating, revision, further verification and amendment, and no reliance may be placed for any purceyient. The information contained in this Update or no its completeness. No representation or warranty, expressed or implied, is given by the Company or their respective directors, officers, employees, agents or advisers or any ot presentation or warranty is given as to the achievement or reasonableness of, no responsibility is accepted or undertaken to update or revise, and no reliance should be placed on any forward-looking statements, including projections, targets, estimates or forecasts, and no this update is or should be relied on as a promise or revise and no the inserventation or this Update is or should be relied on as a promise or revise, and no reliance should be placed on any forward-looking statements, including projections, targets, estimates or forecasts, and no this update is or should be relied on as a promise or revise, and no reliance should be placed on any forward-looking statements, including projections, targets, estimates or forecasts, update must inform themselves about and satisfy any such restrictions and formalities.