

Investment Companies **CRIB SHEET**

23 May 2022

VIETNAM HOLDING LTD* (VNH LN)

CORP

302.5p price, 354.3p NAV, 14.6% discount, 0% yield, £89m market cap

Solid fundamentals for continued growth

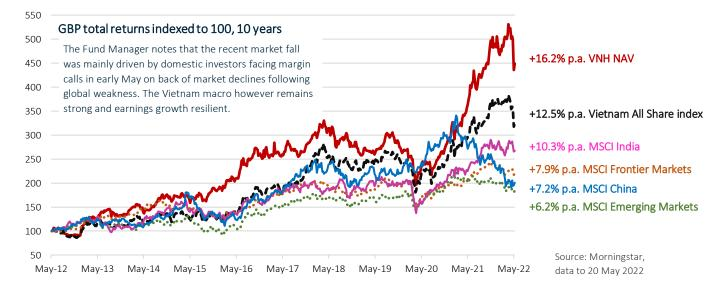
THE FUND: Growth, Quality, ESG, Unconstrained

- London-listed closed-end fund est Jun 2006
- PRI^ signatory since 2009
- Zero gearing
- Vietnam-based fund manager
- Invests in Vietnamese equities, currently 100% listed (max 20% unlisted permitted)
- Seeks earnings growth at a reasonable price (GARP) from quality companies
- High conviction (c.25 holdings), nimble, unconstrained, market-cap agnostic
- Top-down and bottom-up approach with strong ESG emphasis

POSITIVE OUTLOOK: High economic growth, increasingly liquid market, stable currency, high growth portfolio

LONG TERM	LONG TERM NEAR TERM EQUITY MARKET		CURRENCY	VNH PORTFOLIO		
Vietnam set to remain	Economy in strong shape	Market cap grew nearly	Vietnamese Dong	Higher and more consistent EPS		
one of the world's	(2.6% 2021 GDP growth)	50% in 2021 to \$338bn,	stable vs the US Dollar	growth than b'mark (2017-2021		
highest GDP growth	following limited COVID-	while liquidity doubled	over the past three	average 26% vs 16%, 2022F 36%		
countries (6.8% average	related domestic disruption,	to c.\$1bn daily average	years	vs 24%), at consistently lower		
2015-2019, 6.5% 2022	high domestic confidence			valuations (12.3% discount on		
IMF forecast)	and strong export position			average 2016-2022) - see page 2		

STRONG LONG-TERM OUTPERFORMANCE vs benchmark, frontier markets and emerging markets



THE PORTFOLIO: Play on the Vietnam domestic growth story (data as of 30 Apr 2022)

	25 holdings (all listed)	65% large cap (vs index 70%) 32% mid & small cap (vs index 30%)		63% active share vs Vietnam All Share index		38% FOL stocks foreign ownership lir	Largest holding = 10% Top 10 = 65%	
	Approach	GROWTH AT A REASONABLE PRICE (GARP)						
	Key themes	URBANISATION 33%	INDL	JSTRIALISATION 29%	CON	ISUMPTION 15%	FINANCIALS 29%	
	Sub-themes	Real Estate Clean Energy & Clean Water Banking	lr Inc	rnational Trade Logistics Ifrastructure Iustrial Goods anufacturing		Retail FMCG estic Logistics Services	Banks Financial Services	

^{*} finnCap is contractually engaged and paid by the issuer to produce this material on an ongoing basis and it is made available at the same time to any person wishing to receive it. ^Principles for Responsible Investing.

VIETNAM: THE INVESTMENT CASE

SOLID LONG-TERM FUNDAMENTALS

FAVOURABLE DEMOGRAPHICS

Vietnam's population is:

LARGE	98.5 million people 15 th in the world
YOUNG	32.5 years median age Youngest in ASEAN
EDUCATED	98% literacy rate 2 nd highest among top 10 FM countries
TECH-CONNECTED	>77% internet penetration 30% p.a. e-commerce growth
INCREASINGLY URBANISED	37% urbanisation rate Rapidly increasing

HEALTHY + FAST-GROWING ECONOMY

One of the highest GDP growth countries in the world

STRONG GDP GROWTH	2.6% in 2021, 7.2% IMF 2022F 6.7% 30-year average
RISING GDP/CAPITA	\$3,000 in 2021 vs \$2,000 in 2014 vs China at \$12,500
STRONG FDI	\$31.2bn in 2021 The 2 nd largest share in ASEAN
STABLE INFLATION	1.8% in 2021 2.6% - 3.5% 2016-2021 range
TRADE SURPLUS	\$4bn in 2021 Foreign reserves now \$110bn

POSITIVE NEAR-TERM OUTLOOK

Macro

- Strengthening exports to US trade surplus and FX reserves providing backstop for currency
- Digitalisation advances following COVID. More than \$15bn in ecommerce sales through Facebook alone
- Continuing to attract strong FDI (foreign direct investment) – Lego \$1bn investment in carbon neutral expansion at its 7th factory in the world

Portfolio themes (% of portfolio)

- Urbanisation (33%): completion of domestic infrastructure projects (bridges and rail) enhances value of real estate developers' assets
- Industrialisation (29%): trade increases port and logistics volumes
- Consumption (15%): post-COVID recovery boosting retail sales and consumption
- Financials (29%): banks enjoying credit growth, strong net interest margin (NIM) levels and upfront fees from bancassurance deals (banks selling insurance products) with international insurance companies

GROWING EQUITY MARKET



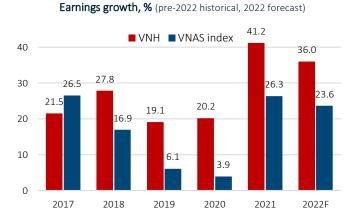
IMPROVING MARKET LIQUIDITY

c.\$1bn average daily trading volumes currently, vs 1,500 c.\$500m in 2021 and <\$200m in 2020

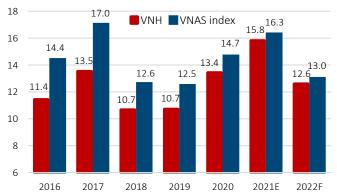
STABLE CURRENCY

- Vietnamese Dong stable for around the past four years, ending the 20-year depreciation trend of approximately 2.4% p.a.
- Trade surpluses set to continue to support the local currency

VNH PORTFOLIO vs. MARKET: Higher and more consistent earnings growth at lower valuations



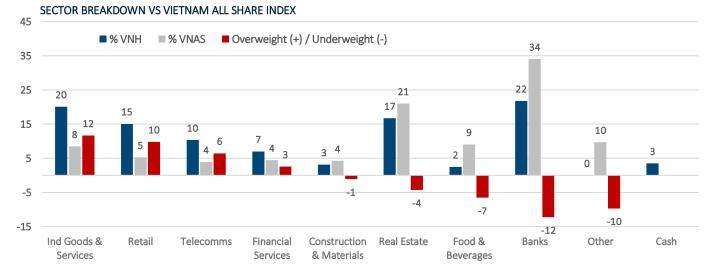
Price to Earnings Ratios (pre-2022 trailing, 2022 forward)

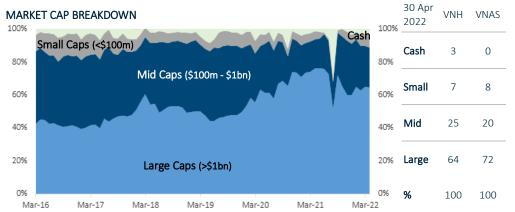


THE PORTFOLIO (30 April 2022)

	High conviction = 25 holdings (all listed)			Market cap agnostic		Current key themes: growth from Industrialisation, Consumption, Urbanisation, Financials		
	Stock	Sector	Theme	Mkt Cap	% NAV	Fund Manager investment case		
1	FPT Corporation	Telecomms	Industriali- sation	\$4.1bn	10.3%	Vietnam's largest IT company. Stellar and sustainable growth (+96% in 2021) in revenue from Digital Transformation in both domestic and overseas markets.		
2	Mobile World	Retail	Consumer	\$4.8bn	8.5%	Omnichannel champion – largest ecommerce and physical retailer in Vietnam, 60% market share in mobile phones, 40% share in consumer electronics and growing rapidly in grocery segment.		
3	Gemadept	Industrial Goods & Serv	Industriali- sation	\$714m	7.8%	Deep-water port operator, 20-30% volume growth over past five years. Profit is expected to grow >30% p.a. over the next three years.		
4	Sacombank	Banks	Financials	\$2.3b	6.3%	Get on track back to be a leading private bank with robust earnings growth prospect as the bank would solve all legacy problem assets in the coming years.		
5	Phu Nhuan Jewellery	Retail	Consumer	\$1.1b	6.0%	Largest jewellery retailer in Vietnam with network of 340 stores. Strong recovery post-COVID. Growth driven by gaining market share from mom-and-pop stores and increasing consumption by the affluent population.		
6	Khang Dien House	Real Estate	Urbanisation	\$1.3b	5.9%	Leading developer of townhouses and villas in Ho Chi Minh City, with significant landbank. Expanded into mid-range condominium projects.		
7	MB Bank	Banks	Financials	\$4.9bn	5.7%	Strong management team and full suite of banking products, including wealth management in technology partnership with Swiss private banks.		
8	Hai An Transport	Industrial Goods & Serv	Industriali- sation	\$237m	5.2%	Leading domestic container transport company with 33% capacity market share and 26% volume market share. One of only a few local companies offering full logistic services.		
9	VP Bank	Banks	Financials	\$7.1bn	5.2%	Largest consumer lender in Vietnam, 50% market share through its subsidiary FE Credit.		
10	VN Direct	Financial Services	Financials	\$1.6b	4.6%	Top 4 equity brokers with 7.5% market share – emerging to become a leading underwriter in the booming bond market with about 9% market share.		

Total top 10 65.5%





- The shift in allocation illustrates the fund managers' marketagnostic active approach to stock picking and also the fund's ability to access smaller cap names given its nimble size
- The increase in the large cap allocation was partly driven by many mid-caps in the portfolio being reclassified as large caps after years of strong performance

THE FUND MANAGER: DYNAM CAPITAL Ltd

Dynam Capital was appointed as investment manager to VNH in July 2018. Its sole focus is Vietnam equities investment management. It was co-founded in 2018 by Vu Quang Thinh, who had been managing the VNH portfolio since July 2011. Dynam's investment research team is based in Ho Chi Minh City, Vietnam.

13-strong investment team

Most of team had previously worked VNH is the team's together managing the fund sole focus



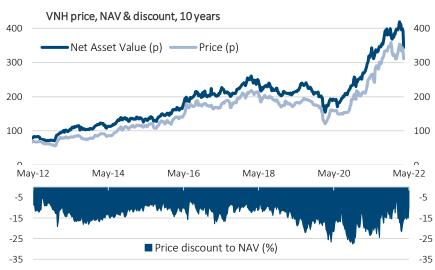
Vu Quang Thinh, Dynam Capital Co-founder, CIO, CEO

- Responsible for the day-to-day running of the portfolio
- 14 years' experience investing in Vietnamese equities
- 12 years' corporate restructuring experience, including heading up Management Consulting at KMPG Vietnam
- BSc of Mathematical Economics, Hanoi Economic University
- MBA Washington State University



Craig Martin, Dynam Capital Co-founder, Chairman

- 25 years+ business building and investing in emerging markets
- Was co-CEO of CapAsia, a pan-Asian Private Equity firm
- Previously Head of Private Equity at Prudential Vietnam
- Member of founding team of Standard Chartered Private Equity
- Masters of Engineering, University of York, MBA INSEAD



KEY INFORMATION

Legal structure



Listing / Domicile	LSE Main Market / Guernsey
Inception	15 Jun 2006
Fund manager	Dynam Capital (16 Jul 2018)
Portfolio manager	Vu Quang Thinh (4 Jul 2011)
Annual mgmt fee	1.75% below \$300m
(on NAV)	1.5% \$300m - \$600m
	1.0% above \$600m

Closed-end fund

Performance fees None
NAV frequency Daily
Financial Year End 30 June

Dividend policy No income distributions

Gearing Nil (max 25%)

Discount control Share buybacks

Continuation vote 2023 AGM (Sep-Nov)

BOARD OF DIRECTORS All independent and non-executive	Year of appointment
Hiroshi Funaki, Chairman	2018
Sean Hurst	2018
Philip Scales	2018
Damien Pierron	2018
Saiko Tajima	2019

LARGEST SHAREHOLDERS	1 Apr 2022
Deglora SARL	22.7%
City of London Investment Managers	10.0%
Edentree Investment Management	4.5%
Discover Investment Company	4.4%

	TOTAL RETURNS, GBP %	1yr	3yr	5yr	10yr
	VNH NAV	23	71	76	354
	VNH price	31	78	83	347
	Vietnam All Share index	10	31	73	225
,	MSCI Frontier Mkts	3	14	22	114
,	MSCI Emerging Mkts	-12	11	19	79
,	Source: Morningstar, data to 2				

Financial reports and further documents and information: www.vietnamholding.com

MONICA TEPES, CFA Research 0203 772 4698 mtepes@finnCap.com MARK WHITFELD Sales 0203 772 4697 mwhitfeld@finnCap.com PAULINE TRIBE Sales 0207 220 0517 ptribe@finnCap.com JOHNNY HEWITSON
Sales Trading
0207 220 0558
jhewitson@finnCap.com



One Bartholomew Close London EC1A 7BL Tel 020 7220 0500 Fax 020 7220 0597 Email info@finncap.com Web www.finncap.com

finnCap is registered as a company in England with number 06198898.

Authorised and regulated by the Financial Conduct Authority. Member of the London Stock Exchange * finnCap is contractually engaged and paid by the issuer to produce this material on an ongoing basis and it is made available at the same time to any person wishing to receive it. All data is sourced from the Company unless otherwise stated. A marketing communication under FCA Rules, this document has not been prepared in accordance with legal requirements designed to promote the independence of investment research and is not subject to any prohibition on dealing ahead of the dissemination of investment research. This research cannot be classified as objective under finnCap Ltd research policy. Visit www.finncap.com

Approved and issued by finnCap Ltd for publication only to UK persons who are authorised persons under the Financial Services and Markets Act 2000 and to Professional customers. Retail customers who receive this document should ignore it. finnCap Ltd uses reasonable efforts to obtain information from sources which it believes to be reliable, but it makes no representation that the information or opinions contained in this document are accurate, reliable or complete. Such information and opinions are provided for the information of finnCap Ltd's clients only and are subject to change without notice. finnCap Ltd's salespeople, traders and other representatives may provide oral or written market commentary or trading strategies to our clients that reflect opinions contrary to or inconsistent with the opinions expressed herein. This document should not be copied or otherwise reproduced. finnCap Ltd and any company or individual connected with it may have a position or holding in any investment mentioned in this document or a related investment. finnCap Ltd may have been a manager of a public offering of securities of this company within the last 12 months, or have received compensation for investment banking services from this company within the next three months. Nothing in this document should be construed as an offer or solicitation to acquire or dispose of any investment or to engage in any other transaction. finnCap Ltd is authorised and regulated by the Financial Conduct Authority, London E14 5HS, and is a member of the London Stock Exchange.